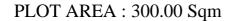
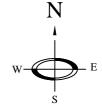
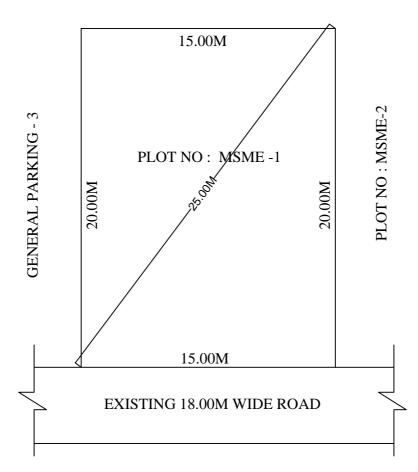
## SITE PLAN SHOWING PLOT NO.MSME-1, MSME - PARK AT CHALLAPALLI VILLAGE & MANDAL, KRISHNA DISTRICT





**OPEN SPACE** 



## BOUNDARIES

- NORTH : OPEN SPACE
- SOUTH : EXISTING 18.00M WIDE ROAD
- EAST : PLOT NO : MSME-2
- WEST : GENERAL PARKING 3

\*\*\*<u>NOTE</u> :- 1) The site plan measurements shown above are as per approved layout plan approved by APCRDA.
2) The site plan is indicative only. The actual features are subject to modification if any by the compotent authority on time to time basis and also ground condition of the actual measurements.
3) Any alteration/Modification on extent of the said plot will be notified accordingly.